

Specifications

FEATURES:

- · Forged brass construction
- Valve cartridge 18.30.893
- Diverter cartridge: 18.30.898
- · Adjustable hot limit safety stop
- · Reversible cartridge
- 4.5 GPM @ 45 PSI
- Certified to meet or exceed the following codes and standards: ASME A112.18.1/CSAB 125.1-2012

Series 400

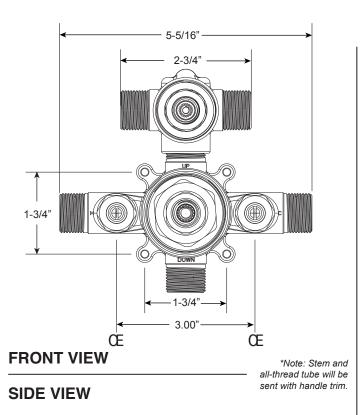
Pressure Balance Shower by Shower Set

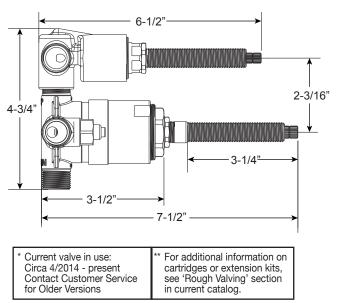
1.000467

(1.000467T - Trim Only)

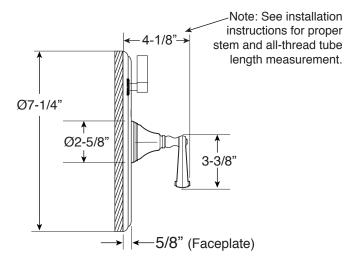
Charlotte Handle

16 pt.





Note: Must purchase desired shower components separately. See current catalog for options.



Note: Measurements are subject to change. No responsibility is assumed for use of superseded or voided pages.