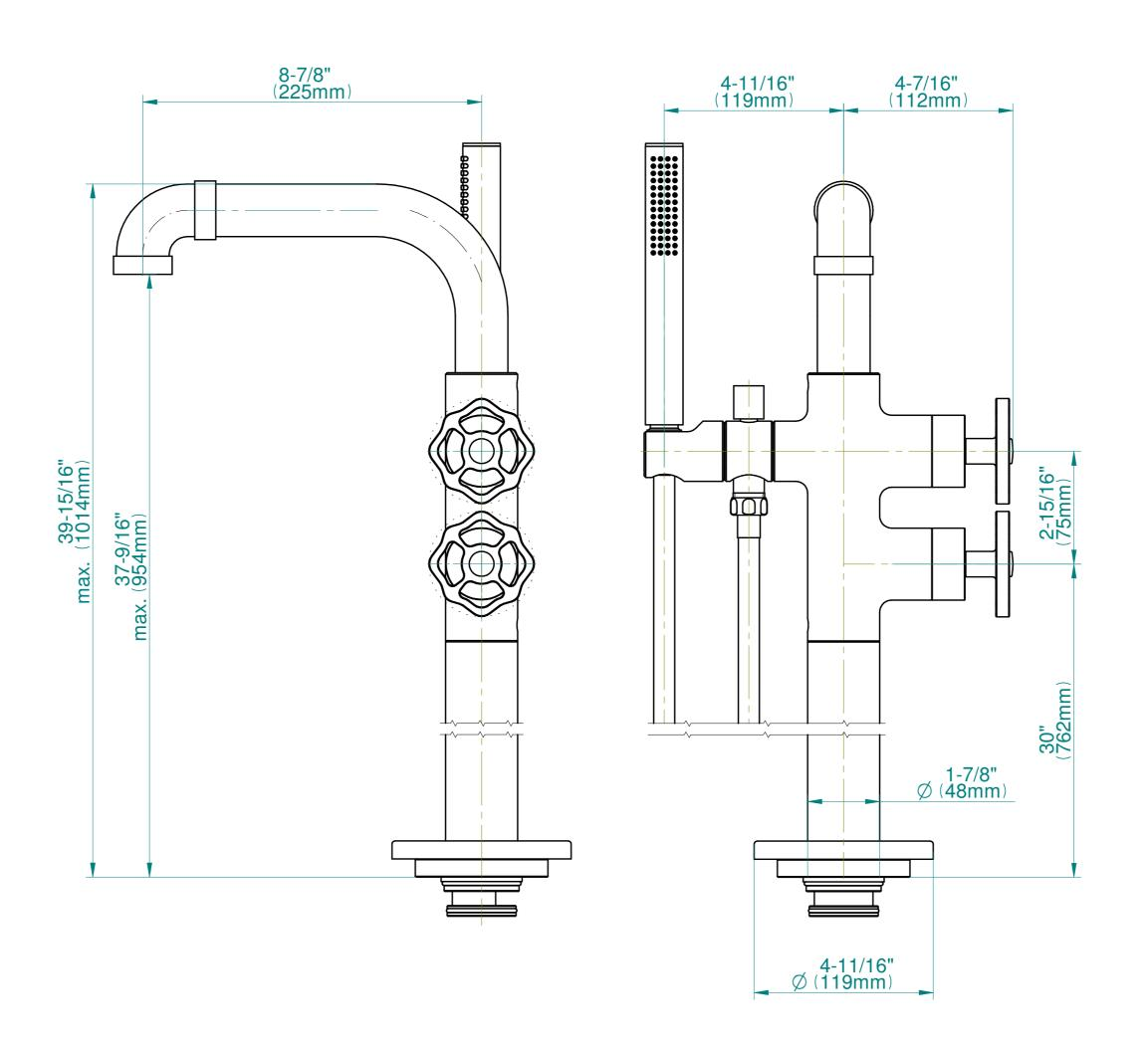


Information


- Floor-mount installation
- Aerated spout flow rate ~7 gpm @ 45 psi
- Handshower flow rate ≤ 1.5 max gpm
- 8-3/16" spout reach
- 34-15/16" 40-1/2" approximate height
- Includes handshower with 59" spiral flexible hose
- Optional in-line pressure balancing valve

G-11354-C18B-T Vintage Series









Information

- Floor-mount installation
- Aerated spout flow rate ~7 gpm @ 45 psi
- Handshower flow rate ≤ 1.5 max gpm
- 8-3/16" spout reach
- 34-15/16" 40-1/2" approximate height
- Includes handshower with 59" spiral flexible hose
- Optional in-line pressure balancing valve

Finishes



24K Gold



Gold



24K Brushed 24K Brushed Architectural Gold with



Black™



Brushed Nickel



Gunmetal



Gunmetal Distressed



Matte Black



Olive Bronze



Polished Chrome



Polished Chrome with **Black Accents**



Polished Nickel



Polished Nickel with **Black Accents**



Unfinished **Brass**



Unfinished




Vintage **Brushed BrassBrushed Brass**



Architectural White

G-11354-C18B-T Vintage Series









Finishes



24K Gold



Gold



24K Brushed 24K Brushed Architectural Gold with **Black Accents**







Brushed Nickel



Gunmetal



Gunmetal Distressed



Matte Black



Olive Bronze



Polished Chrome



Polished Chrome with **Black Accents**



Polished Nickel



Polished Nickel with **Black Accents**



Unfinished Brass



Unfinished



Vintage Brushed BrassBrushed Brass







Product Features

- Mud guard displays minimum and maximum floor depth
- Rough can be installed in any orientation making it convenient to route pipes to the rough
- Trim can be rotated 360 degrees in any directions
- Averages 10 GPM with most trim

Warranty

• Limited lifetime warranty

For complete warranty information go to http://www.graff-faucets.com/en/info/faqs

