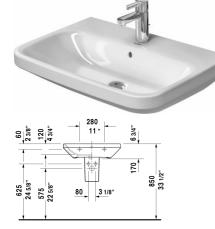
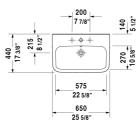
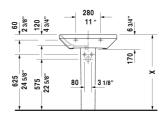


DuraStyle Washbasin # 2319650000 / 2319650030

|< 25 5/8" Inch >|







Washbasin	Dimension	Weight	Order number
with overflow, with faucet deck, underside fully glazed, hardware included, wall-mounted, cUPC® listed*, 25 5/8" Inch		-	
Colors			
00 White			
Variant			
•	25 5/8" x 17 3/8" Inch	40.6 lb	2319650000
•••	25 5/8" x 17 3/8" Inch	40.6 lb	2319650030
Infobox			
* Complies with following standards: ASME A112.19.2/CSA B45.	1		
Sanitary ceramics with the special WonderGliss surface finish w time to come. When ordering WonderGliss please add a "1" as eleventh digit to		ctive-looking for a long	
Suitable products			
Siphon cover for # 231955, 231960, 231965, 232012, 232010, 232080, 232065, 232610, 232680, 232510, 232580, 233813, 232460, 232455, 235714,			085830
Pedestal for # 231955, 231960, 231965, 232012, 232010, 232080, 232065, 232610, 232680, 232510, 232580, 233813, 232460, 232455, 235714,			085829

All drawings contain the necessary measurements which are subject to standard tolerances. They are stated in inch & mm and are nonbinding. Exact measurements, in particular for customized installation scenarios, can only be taken from the finished ceramic piece.