



Pressure Balance Trim Only

Features

- Available in 28 finishes including 13 PVD finishes
- For shower only
- For tub/shower, requires diverter tub spout
- Screwless faceplate
- 7-1/4" round faceplate

Codes/Standards Applicable Product meets or exceeds the following: • ASME A112.18.1/CSA B125.1

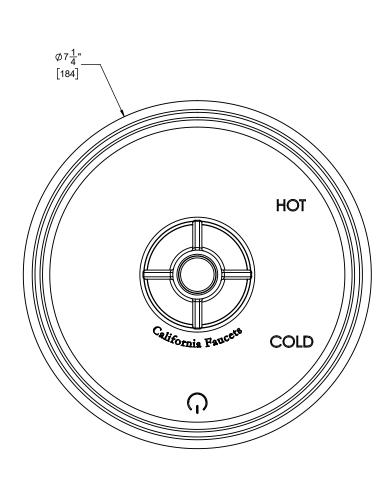
- ASSE 1016
- ADA compliant lever handle only

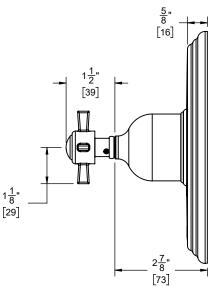


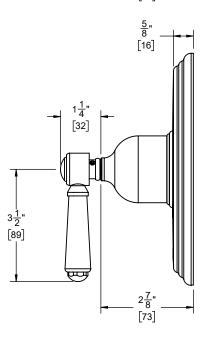


(TO-PBL-34 SHOWN)

(TO-PBL-35 SHOWN)







Specifications subject to change without notice

Dimensions are inches, rounded to 1/16" [Dimensions in brackets are mm, rounded to 1mm]